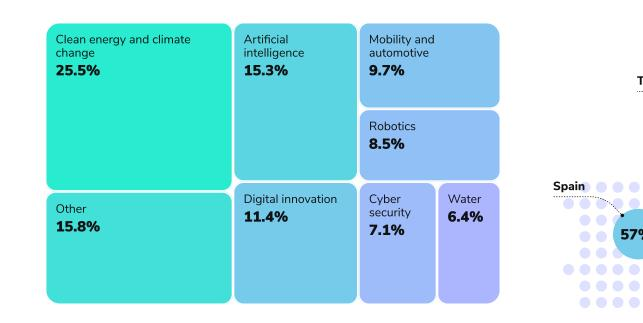
Asset classes by age group

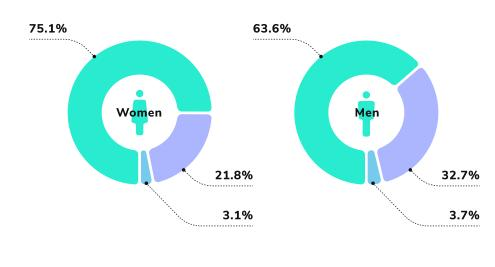
• ETFs • Stocks • Other

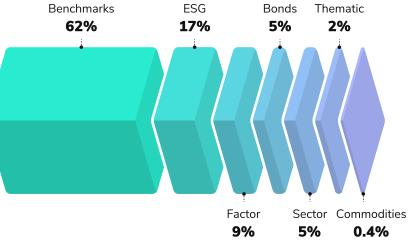
23% 3% 18-24 74% 24% 3% 25-34 73% 66% 31% 3% 35-44 45-54 61% 35% 4% 55-64 61% 35% 4% 37% 65+ 58% 5%



Asset classes by gender

• ETFs • Stocks • Other





The assets in **bonds & bond ETFs** grew 2x since January 2023.

Key figures on savings plans

90%

of the savings plan volume flows into ETFs.



On average, users have four savings plans ...

450%

18-24-year-olds increased their share of the total savings volume by 450%.

25%

of investors are women.

18-34 is the biggest age group

among investors.

32%

invest considering

ESG factors.

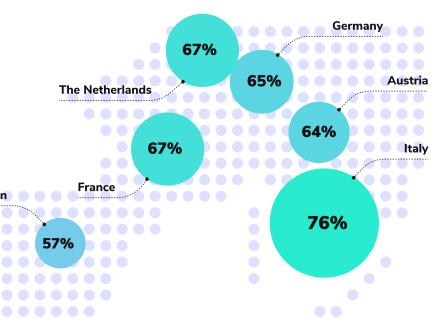
Types of ETFs (by client assets)

Favourite themes in ETFs

(by client assets)

(by client assets)

Investments in ETFs by country





Every second person in the Scalable Broker saves regularly.



and save almost 450 euros per month.



of female investors use savings plans.

Source: Scalable Capital